

## The Santa Clara County Children's Agenda

Building a community where every child is safe, healthy, successful in learning, successful in life.



Most people would like to help our community's children be successful but don't know what to do. One key to making sustained positive changes for children is collaboration. The more that people work together, set goals, design plans to achieve those goals and measure progress, the more likely that the changes will have an enduring, positive impact. The Children's Agenda brings together people interested in working together to improve outcomes for our children...

Len Edwards, Co-ChairChildren's Agenda Vision Council





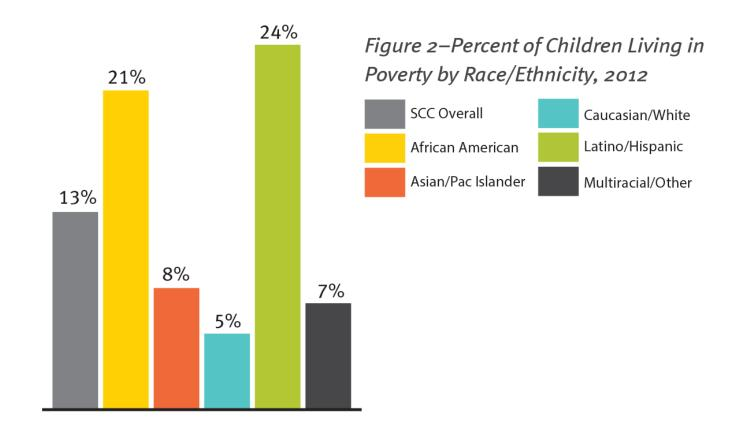




Figure 13 How Kindergarten Readiness Translates Into 3rd Grade Reading Scores

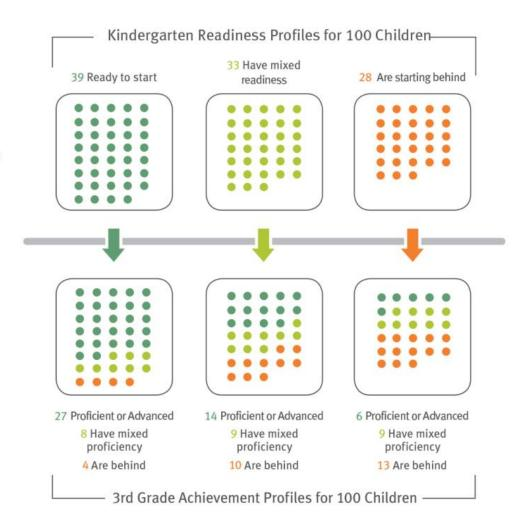
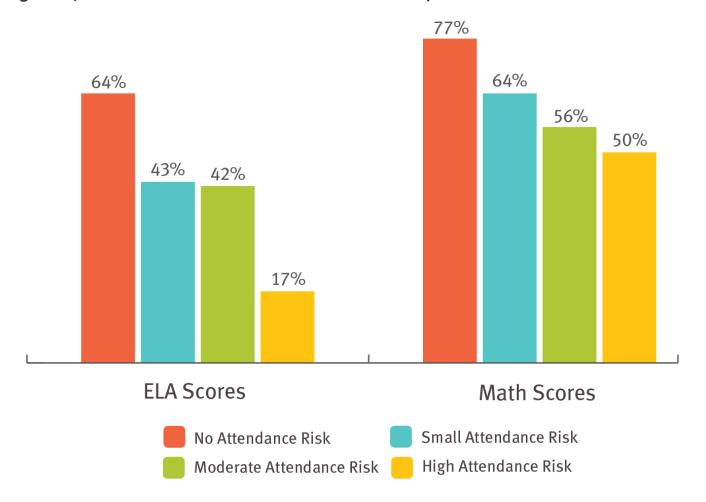


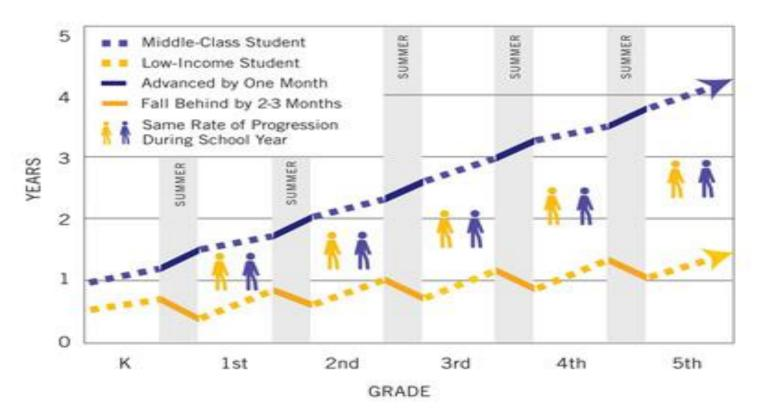


Figure 14-Attendance Risk and Students who are Proficient or Advanced in Third Grade





## Low-Income Students Fall 2.5 to 3 Years Behind by Fifth Grade



Source: Cooper, H., Borman, G., & Fairchild, R. (2010). "School Calendars and Academic Achievement." In J. Meece & J. Eccles (Eds.), Handbook of Research on Schools, Schooling, and Human Development (pp. 342-355). Mahwah, NJ: Erlbaum.

From: www.gradelevelreading.net



figure 11 – Average Number of Assets in 7th, 9th and 11th Grade, 1999 and 2011







## figure 18 – Percentage of Youth who Feel Valued by the Community 2011

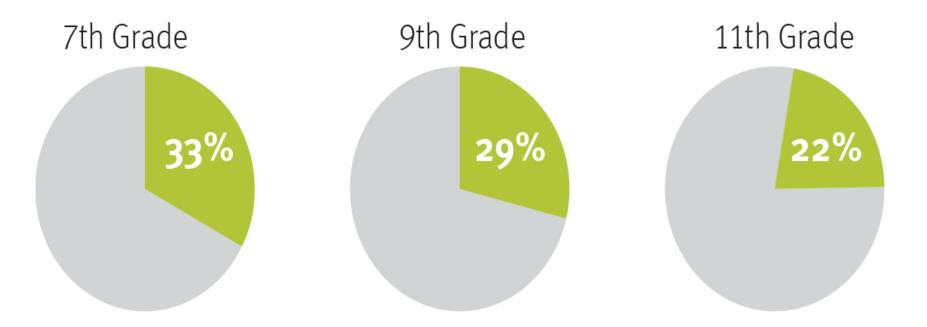




figure 15
Santa Clara County Cohort
Drop-out Rate

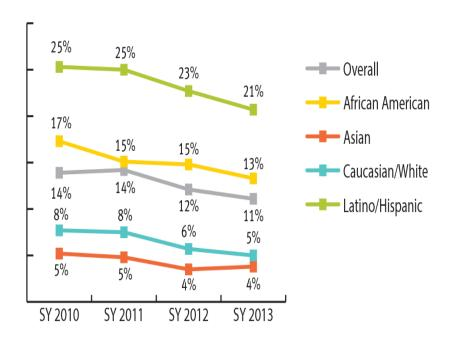


figure 16
Percentage of Santa Clara County
Students who Graduate with A – G

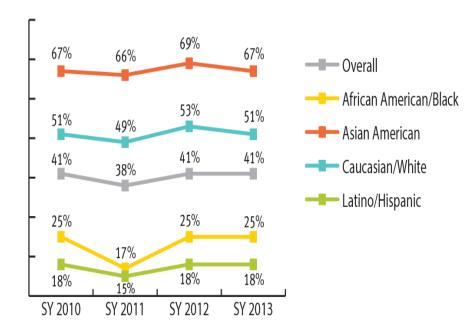




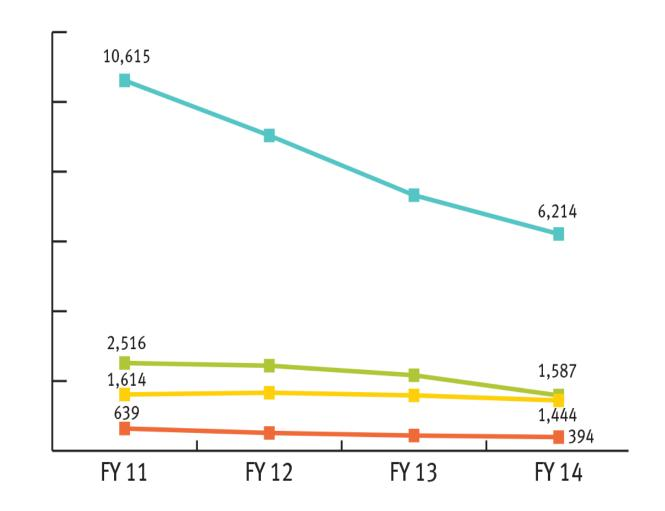
figure 6
Number of Santa Clara
County Justice-Engaged
Youth at Arrest and
Decision Points

Total Arrest

Felony Arrest

—— Detentions

Petitioned VOP's





There can be no keener revelation of a society's soul than the way in which it treats its children.

- Nelson Mandela





